


# Ex10 UHF RFID Module(16-Port)



Model: RRU7199M

**RRU5199M** 

**RRU3199M** 

Size: 173mmx88.3mmx7.8mm

Weight: 273.5g



### GENERAL DESCRIPTION

RRU7199M/RRU5199M/RRU3199M is high performance UHF RFID Module. It is designed upon fully self-intellectual property. Based on proprietary efficient digital signal processing algorithm, it supports fast tag read/write operation with high identification rate. It can be widely applied in many RFID application systems such as logistics, access control system.

### **FEATURES**

- Self-intellectual property;
- Designed with IMPINJ E710/E510/E310 and support ISO18000-6C(EPC C1G2) protocol tag, featuring excellent multi-tag anti-collision functionality;
- 865~868MHz/902~928MHz frequency band(frequency customization optional);
- FHSS or Fix Frequency transmission;
- RF output power up to 33dbm(adjustable);
- SMA sockets for 16 external antennae;
- Effective distance up to 12m\*(with external 8dbi antenna and tag E41);
- Maximum inventory speed\* up to 1000pcs/s (using E710) or 600pcs/s (using E510) or 350 pcs/s (using E310);
- Tag buffer size up to 1000PCS@96bits EPC;
- Low power dissipation with +4.5~5.5VDC power supply;
- Support RSSI;
- Support 4 GPIOs (2 inputs and 2 outputs);
- Support RS232 serial communication interface (3.3V TTL level);
- High stability with air cooling and no extra heat sinking;
- Support on-the-site firmware upgrading.

#### **CHARACTERISTICS**

### **Absolute Maximum Ratings**

ITEM	SYMBOL	VALUE	UNIT		
Power Supply	VCC	6	V		
Operating Temp	T <sub>OPR</sub>	-20 ~ +65	${\mathbb C}$		
Storage Temp	T <sub>STR</sub>	-40 ~ +85	$^{\circ}\! \mathbb{C}$		
Page 2 Total 4					

<sup>\*</sup>Effective reading distance and tag interrogation speed are directly related to the antenna, tags, and the working environment.

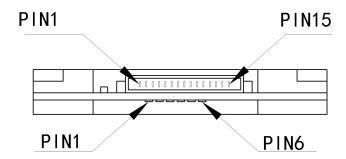


# **Electrical and Mechanical Specification**

Under T<sub>A</sub>=25<sup>°</sup>C, VCC=+5.0V unless specified

ITEM	SYMBOL	MIN	TYP	MAX	UNIT
Power Supply	VCC	4.5	5	5.5	V
Current Dissipation	Ic	410	100(standby)	1500(30dBm) 2000(33dBm)	mA
Frequency	$F_REQ$	-	865~868(ETSI) 902~928(FCC)	-	MHz
RF Output Power	$P_RF$	5		33	dBm
Receive Sensitivity	SR		-74(using E310) -81(using E510) -87(using E710)		dBm

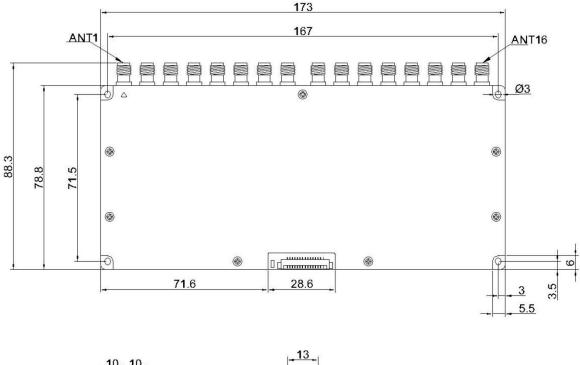
## **INTERFACE**

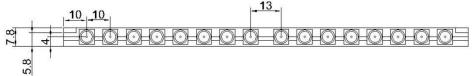


No.	Pad No.	Symbol	Comment
1	1	GND	Ground
2	1	GND	Ground
3	2	VCC	Power Supply
4	2	VCC	Power Supply
5	4	GPO1	General output (3.3V TTL level)
6		GPO2	General output (3.3V TTL level)
7		GPI1	General input (3.3V TTL level)
8		BUZZER	Buzzer driver output, high level effective. Current sourcing over 50mA
9	5	RXD	Serial data input
10	6	TXD	Serial data output
11		Reserved	Reserved
12		Reserved	Reserved
13		GPI2	General Input (3.3V TTL level)
14	3	EN	Enable. High level effective with internal 10kOhm resistor pulled up to VCC
15		RS485_CTRL	RS485 direction control



# **MECHANICAL DATA (UNIT:mm)**





# **Application Information**

- 1. When designing fixed reader, please take care of heat sinking and remember to make sure the heat sinker of the module is closely and stably attached to the reader's bottom plate;
- 2. Please refer to User's Manual for detailed protocol description.

#### Remark:

- 1. Specifications are subject to change, please pay attention to our latest version.
- 2. Shenzhen RoyalRay Science and Technology Co., Ltd. reserves the right to the final interpretation of the above terms.