

Ex10 Integrated RFID Reader(12dBi)



Model: RRU7001-12dBi

RRU5001-12dBi

RRU3001-12dBi

Size: 445mm×445mm×74mm



GENERAL DESCRIPTION

RRU7001-12dBi/RRU5001-12dBi/RRU3001-12dBi is a high-performance UHF RFID integrated Reader, designed with fully proprietary intellectual property rights. It combines a proprietary, efficient signal processing algorithm that maintains a high identification rate while achieving rapid read/write processing of RFID tags. Its flexible multi-interface design ensures seamless interoperability between interfaces, making it widely applicable in various Radio Frequency Identification (RFID) systems such as logistics, access control systems, anti-counterfeiting systems, and production process control.

FEATURES

- Self-intellectual property;
- Designed with IMPINJ E710/E510/E310 and support ISO18000-6C(EPC C1G2) protocol tag, featuring excellent multi-tag anti-collision functionality;
- 865~868MHz/902~928MHz frequency band(frequency customization optional);
- FHSS or Fix Frequency transmission;
- RF output power up to 33dbm(adjustable);
- Built-in 12dBi linearly polarized antenna, with typical reading distance of 25 meters*;
- Supports multiple working modes such as active mode and answer mode;
- Support RSSI;
- Low power consumption design, powered by +9 ~ +24V DC, with POE optional;
- Supports interfaces such as RS232, RS485, Wiegand, GPIO, TCPIP, with optional WIFI/BT, USB2.0, 4G, etc.;
- High reliability design, meet the requirements of harsh working environment;
- Support on-the-site firmware upgrading.

CHARACTERISTICS

Absolute Maximum Ratings

ITEM	SYMBOL	VALUE	UNIT
Power Supply	VCC	26	V
Operating Temp	T_OPR	-20 ~ +60	$^{\circ}\!\mathbb{C}$
Storage Temp	T_{STR}	-20 ~ +70	$^{\circ}\! \mathbb{C}$

^{*}Effective distance varies with tags and the working environment.



Specifications

Under TA=25°C,VCC=+9V unless specified

ITEM	SYMBOL	MIN	ТҮР	MAX	UNIT
Power Supply	VCC	9	9	24	V
Operating Current	Ic	420	80 (standby)	970(30dBm) 1180(33dBm)	mA
Operating Frequency	F_REQ	-	865~868(ETSI) 902~928(FCC)	-	MHz
RF Output Power	P_RF	5		33	dBm
Receiver Sensitivity	SR		-74(using E310) -81(using E510) -87(using E710)		dBm

INTERFACE

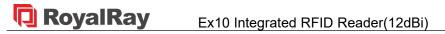


1. Power Supply (Model 5525)

NO.	SYMBOL	DESCRIPTION
Central	PWR	+9 ~ +24V Power
Outer	GND	Ground

2. RS232 (DB9 Female)

NO.	SYMBOL	DESCRIPTION
1	NC	Reserved
2	TXD	Serial communication data output
3	RXD	Serial communication data input
4	NC	Reserved
5	GND	Ground
6	NC	Reserved
7	NC	Reserved
8	NC	Reserved
9	NC	Reserved



3. RS485 (3*3.5mm Green Terminal Block)

NO.	SYMBOL	DESCRIPTION
1	Α	RS485 Interface A
2	В	RS485 Interface B
3	EGND	Earth Ground

4. Wiegand (3*3.5mm Green Terminal Block)

NO.	SYMBOL	DESCRIPTION
1	GND	Ground
2	DATA1	Wiegand Data1
3	DATA0	Wiegand Data 0

5. Output (4*3.5mm Green Terminal Block)

NO.	SYMBOL	DESCRIPTION
1	NO1	Normally Open terminal of Relay 1 (can be customized to output power voltage as per customer requirement)
2	COM1	Common terminal of Relay 1
3	NO2	Normally Open terminal of Relay 2 (can be customized to output power voltage as per customer requirement)
4	COM2	Common End of Relay 2

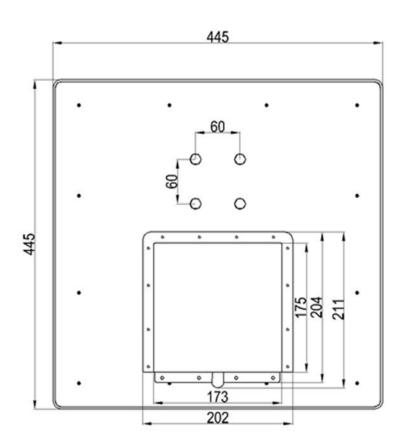
6. Input (3*3.5mm Green Terminal Block)

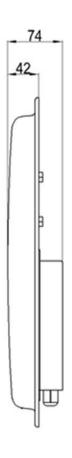
NO.	SYMBOL	DESCRIPTION
1	GND	Ground
2	INPUT1	Input 1 with low level 0 \sim +1V, high level +2.5 \sim +12V (threshold can be customized according to customer requirements)
3	INPUT2	Input 2 with low level 0 \sim +1V, high level +2.5 \sim +12V (threshold can be customized according to customer requirements)

7. TCPIP Network Interface RJ45



MECHANICAL DATA (UNIT:mm)





ACCESSORY







Power Cord*1



Mounting Bracket*1

Remark:

- 1. Specifications are subject to change, please pay attention to our latest version.
- 2. Shenzhen RoyalRay Science and Technology Co., Ltd. reserves the right to the final interpretation of the above terms.